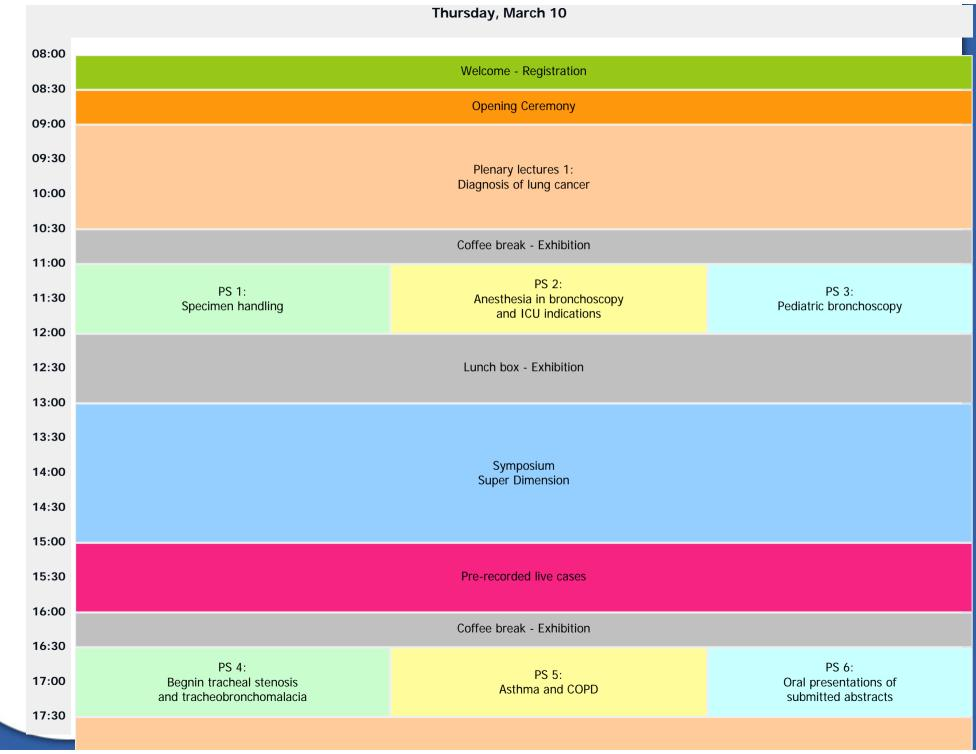


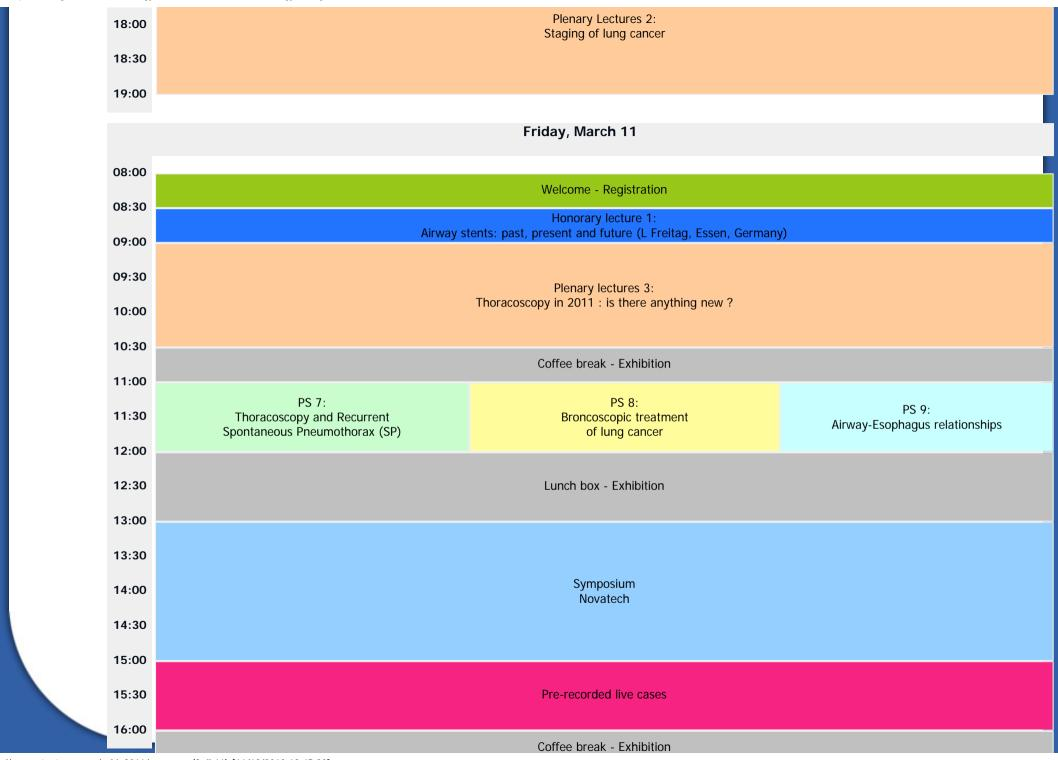
# **Updated program**

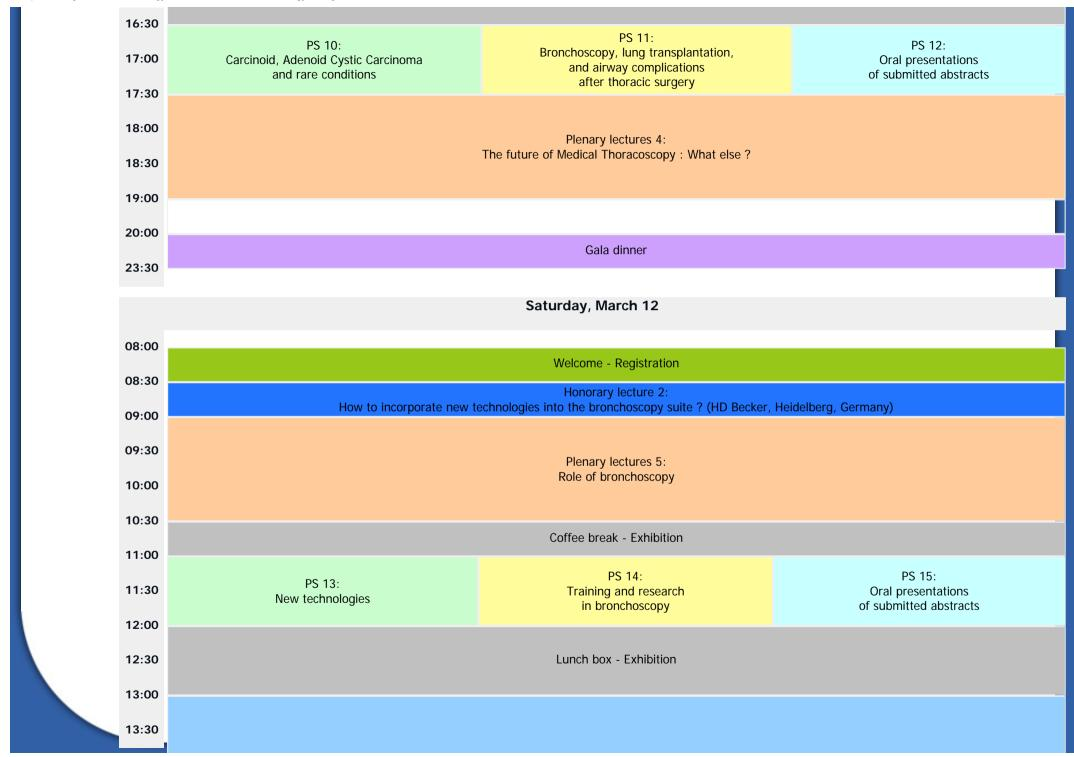
See below for detailed programme.

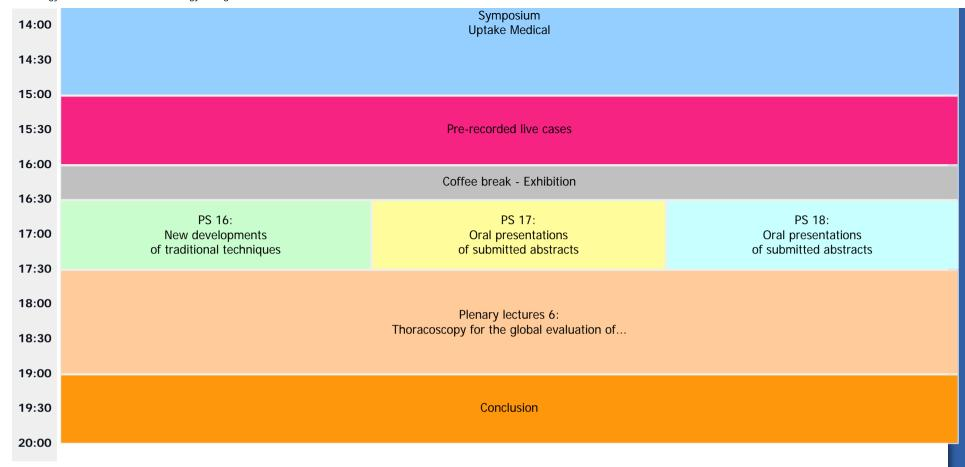
# **Synopsis**











#### **THURSDAY March 10th**

#### **PLENARY LECTURES**

# PL 1: Diagnosis of lung cancer

Chairs: L Thiberville (Rouen, France), A Musani (Denver, USA)

- 1. Endoscopic diagnosis of early lung cancer (L Thiberville, Rouen, France)
- 2. Approach to the peripheral lung nodule (including surgical, radiological, endoscopic approches and review of guidelines) (M Wahidi, Durham, USA)
- 3. EBUS for peripheral pulmonary lesions, (N Kurimoto, Kawasaki, Japan)
- 4. Transbronchial biopsy (with fluoro) vs navigational bronchoscopic biopsy for diagnosis of peripheral nodules (K Yasufuku, Toronto, Canada)

# PL 2: Staging of lung cancer

Chairs: P Thomas (Marseille, France), F Herth (Heidelberg, Germany)

- 1. Is there still a role for traditional TBNA? (S Gasparini, Ancona, Italy)
- 2. Role of EBUS in the diagnosis and staging of SCLC or extrathoracic malignancies with mediastinal/hilar lymph node involvement (V Ninane, Brussels, Belgium)
- 3. Bronchoscopy-CT-EBUS correlations in the strategy and planning of EBUS-TBNA (H Colt, Irvine, USA)
- 4. EBUS-TBNA vs Mediastinoscopy for lymph node staging (K Yasufuku, Toronto, Canada)

#### PARALLEL SESSIONS

# PS 1: Specimen handling

Chairs: CT Bolliger (Cape Town, South Africa), P Chanez (Marseille, France)

- 1. Specimen preparation: yield depending on pathology and the best means of handling specimens (S. Lantuejoul, Grenoble, France).
- 2. Pathology and molecular biology according the type of sampling (S. Lantuejoul, Grenoble, France)
- 3. The possible role of pulmonologist in ROSE ("it is time for this ROSE to flower") (S Gasparini, Ancona, Italy)
- 4. The use of TBNA specimens for mutational analysis (G Michaud, Boston, USA)

# PS 2: Anesthesia in bronchoscopy and ICU indications

Chairs: L Papazian (Marseille, France), CH Marquette (Nice, France)

- 1. Sedation during flexible bronchoscopy (P Chhajed, Mumbai, India)
- 2. Bronchoscopy under nitrous oxide (K Atassi, Créteil, France)
- 3. General anesthesia in interventional pulmonology (DP Breen, Oxford, England)
- 4. Percutaneous tracheostomy (A Musani, Denver, USA)
- 5. Bronchoscopy in the ICU (L Papazian, Marseille, France)

# PS 3: Pediatric bronchoscopy

Chairs: JC Dubus (Marseille, France), G Dutau (Toulouse, France)

- 1. Diagnosis and management of inhaled foreign bodies in children (R Boukari, Alger, Algeria)
- 2. Endoscopic treatment of congenital and acquired central airway stenosis in children (L Donato)
- 3. Pediatric bronchoscopy in the operating room (L Donato)
- 4. Bronchoscopic long term follow up of congenital malformations (A Labbé)

# PS 4: Benign tracheal stenosis and tracheobronchomalacia

Chairs: CH Marquette (Nice, France), P Thomas (Marseille, France)

- 1. Bronchoscopic management of benign tracheal stenosis (M Noppen, Brussels, Beligium)
- 2. Surgical tracheal resection (E Martinod, Paris, France)
- 3. Practical approach to expiratory central airway collapse (H Colt, Irvine, USA).
- 4. Bronchoscopic management of tracheobronchomalacia (A Ernst, Boston, USA)

#### PS 5: Asthma and COPD

Chairs: Toma T (London, England), P Chanez (Marseille, France)

- 1. Bronchial thermoplasty (A Musani, Denver, USA)
- 2. Role of radiofrequency ablation in the airway for COPD and asthma (thermoplasty and BTA) (G Michaud, Boston, USA)
- 3. Bronchoscopic lung volume reduction (F Herth, Heidelberg, Gemany)
- 4. VATS LVRS vs bronchoscopic LVRS (K Yasufuku, Toronto, Canada

#### PS 6: ORAL PRESENTATIONS OF SUBMITTED ABSTRACTS

#### **FRIDAY March 11th**

#### **HONORARY LECTURES**

Airway stents: past, present and future (L Freitag, Essen, Germany)

#### **PLENARY LECTURES**

#### PL 3: Thoracoscopy in 2011: is there anything new?

Chairs: G Michaud (Boston, USA), T Miyazawa (Kawazaki, Japan)

- 1. Why you do or do not need thoracoscopy (J Janssen, Nijmegen, The Netherlands)
- 2. Thoracoscopy for the diagnosis of Malignant and non malignant pleural effusions in 2011: anything new? (H Colt, Irvine, USA)
- 3. Talc for pleurodesis: Heroe or Villain? (Ph Astoul, Marseille, France)
- 4. Thoracoscopy approach for empyema (GF Tassi, Brescia, Italy)

# PL 4: The future of Medical Thoracoscopy: what else?

Chairs: Ph Astoul (Marseille, France), G Cardillo (Roma, Italy)

- 1. Narrow Band Imaging (NBI) (A Ishida, Kawazaki, Japan)
- 2. Autofluorescence Thoracoscopy (J Janssen, Nijmegen, The Netherlands)
- 3. Flexirigid Thoracoscopy: easier and more useful procedure? (DP Breen, Oxford, UK)
- 4. Thoracoscopy as a research tool (M Froudarakis, Alexandroupolis, Greece)

#### PARALLEL SESSIONS

# PS 7: Thoracoscopy and Recurrent Spontaneous Pneumothorax (SP)

Chairs: M
Froudarakis
(Alexandroupolis, Greece),
L Brouchet (Toulouse, France)

- 1. Recurrent Primary SP: does surgical management make sense? (Ph Astoul, Marseille, France)
- 2. Surgical Management of Recurrent Primary SP (G Cardillo, Roma, Italy)
- 3. Medical thoracoscopy for Recurrent Primary SP (JM Tschopp, Montana, Switzerland)
- 4. Management of Recurrent Primary SP: it is time for randomized phase III study (D Trousse, Marseille, France)

#### PS 8: Bronchoscopic treatment of lung cancer

Chairs: P Jimenez (Barcelona, Spain), S Cavaliere (Brescia, Italy)

- 1. Functional evaluation of bronchoscopic resection (or stents) (JM Vergnon, Saint Etienne, France)
- 2. Bronchoscopy techniques for the management of malignant obstruction (Chhajed P, Mumbai, India)
- 3. Surgery vs Ablative techniques for treatment of early lung cancer (K Yasufuku, Toronto, Canada)
- 4. Quality of life and therapeutic bronchoscopy (JM Vergnon, Saint Etienne, France)

# PS 9: Airway-Esophagus relationships

Chairs: M Noppen (Brussels, Belgium), H Dutau (Marseille, France)

- 1. Bronchoscopic management of tracheoesoephageal fistulas (DP Breen, Oxford, England)
- 2. Esophageal Stenting for tracheoesoephageal fistulas (M Barthet , Marseille, France)
- 3. Use of EBUS+EUS for mediastinal staging---new role for the IP physician? (G Michaud, Boston, USA)
- 4. Mediastinal staging: the GI approach (M Barthet, Marseille, France)

# PS 10: Carcinoid, Adenoid Cystic Carcinoma and rare conditions

Chairs: JM Vergnon (Saint Etienne, France), F Venuta (Roma, Italy)

- 1. The endoscopist approach (S Cavaliere, Brescia, Italy)
- 2. The thoracic surgeon approach (C Doddoli, Marseille, France)
- 3. Endoscopic management of relapsing polychondritis and other inflammatory diseases of the airway. (T Miyazawa, Kawasaki, Japan)
- 4. Management of massive hemoptysis (H Dutau, Marseille, France)

# PS 11: Bronchoscopy, lung transplantation, and airway complications after thoracic surgery

Chairs: F Venuta (Roma, Italy), E Martinod (Paris, France)

- 1. Bronchoscopic follow-up after lung transplantation (M Reynaud-Gaubert, Marseille, France)
- 2. Management of anastomosic complications after lung transplantation (N Gharbi, Le Plessis Robinson, France)
- 3. Endoscopic management of bronchopleural fistulas after lobectomy or pneumonectomy (H Dutau, Marseille, France)
- 4. Treatment of air leak with valves (V Ninane, Brussels, Belgium)

#### PS 12: ORAL PRESENTATIONS OF SUBMITTED ABSTRACTS

#### **SATURDAY 12th**

#### **HONORARY LECTURES**

How to incorporate new technologies into the bronchoscopy suite? (HD Becker, Heidelberg, Germany)

#### **PLENARY LECTURES**

### PL 5: Role of bronchoscopy

Chairs: CT Bolliger (Cape Town, South Africa) JM Vergnon (Saint Etienne, France)

- 1. in lung cancer (F. Barlesi, Marseille, France)
- 2. in pulmonary infectious diseases (CH Marquette, Nice, France)
- 3. in interstitial lung diseases (U Costabel, Essen, Germany)
- 4. in thoracic surgery (F Venuta, Roma, Italy)

# PL 6: Thoracoscopy for the global evaluation of:

Chairs: H Colt (Irvine, USA), J Mouroux (Nice, France)

- 1. Infectious diseases of the chest (M Froudarakis, Alexandroupolis, Greece)
- 2. Lung Cancer (CH Marquette, Nice, France)
- 3. Interstitial lung diseases (J Vansteenkiste, Leuven, Belgium)
- 4. Mediastinal Diseases (R Rami-Porta, Barcelona, Spain)

#### **PARALLEL SESSIONS**

#### PS 13: New technologies

Chairs: F Herth (Heildelberg, Germany), CT Bolliger (Cape Town, South Africa)

- 1. Narrow band imaging (N Kurimoto, Kawasaki, Japan)
- 2. Magnification bronchoscopy (N Kurimoto, Kawasaki, Japan)
- 3. Alveoloscopy (L Thiberville, Rouen, France)
- 4. Is autofluorescence bronchoscopy useful in daily practice? (J Janssen, Nijmegen, The Netherlands)

# PS 14: Training and research in bronchoscopy

Chairs: A Ernst (Boston, USA), Ph Astoul (Marseille, France)

- 1. The Bronchoscopy Education Project: one step towards a standardized training program (H Colt, Irvine, USA)
- 2. Current state of simulation and assessment in bronchoscopy education (H Colt, Irvine, USA)
- 3. Use of fiberoptic bronchoscopy in clinical research in airway (P Chanez, Marseille, France)

4. Interventional pulmonology procedural education and learning (H Daniels, Amsterdam, The Netherlands)

#### PS 15: ORAL PRESENTATIONS OF SUBMITTED ABSTRACTS

# PS 16: New developments of traditional techniques

Chairs: HD Becker (Heidelberg, Germany), T Miyazawa (Kawasaki, Japan)

- 1. New developments in cryo technology (CT Bolliger, Cape Town, South Africa)
- 2. What's new in therapeutic bronchoscopy? (A Ernst, Boston, USA)
- 3. PDT is still a procedure looking for a disease? (P Diaz-Jimenez, Barcelona, Spain)
- 4. YAP laser and tracheobronchomalacia (H Dutau, Marseille, France)

PS 17: ORAL PRESENTATIONS OF SUBMITTED ABSTRACTS

PS 18: ORAL PRESENTATIONS OF SUBMITTED ABSTRACTS





